In accordance with ISO 14025 and EN 15804:2012+A2:2019

### **ERW Hot Formed Varnished Pipes**

EAF Routed Steel

from

### **Borusan** Pipe



**PROGRAMME** 

The International EPD® System www.environdec.com

**EPD REGISTIRATION NUMBER** S-P-04844

PROGRAMME OPERATOR
EPD International AB

PUBLICATION DATE 2022-08-21

REVISION DATE 2024-05-31

LOCAL OPERATOR EPD Turkey

**VALID UNTIL** 2027-08-20







THE INTERNATIONAL EPD® SYSTEM

An EPD should provide current information and may be updated if conditions change. The stated validity is therefore subject to the continued registration and publication at: **environdec.com** 



# PROGRAMME INFORMATION

#### **Programme Information**

**Programme:** The International EPD® System

Address : EPD International AB Box 21060 SE-100 31 Stockholm, Sweeden

Website : www.environdec.comE-mail : info@environdec.com

#### Information about verification and reference PCR:

CEN standard EN 15804 serves as the Core Product Category Rules (PCR)										
Product category rules (PCR) PCR 2019:14 Construction products (EN 15804:A2) Version 1.1										
PCR review was conducted by The Technical Committee of the International EPD® System. See www.environdec.com/TC for a list of members. Review chair: Claudia A. Peña, University of Concepción, Chile. The review panel may be contacted via the Secretariat www.environdec.com/contact.										
Independent third-party verification of the declaration and data, according to ISO 14025:2006:  EPD process verification  EPD verification										
Third party verifier Sunil Kumar SimaPro partners for India & Sri Lanka, SIPL Pvt Ltd  Approved by International EPD System Technical Commiee, supported by the Secretariat										
Procedure for follow-up of data during EPD validity involes third party verifier:  Yes  No										

#### LCA Study & EDP Design Conducted by

Semtrio Sustainability Consulting BUDOTEK Teknopark, No 8/27 Umraniye / Istanbul Turkey www.semtrio.com



Borusan Pipe has the sole ownership, liability, and responsibility for the EPD.

EPDs within the same product category but from different programmes may not be comparable. EPDs of construction products may not be comparable if they do not comply with EN 15804. For further information about comparability, see EN 15804 and ISO 14025.

## COMPANY INFORMATION

#### Owner of the EPD

**Borusan Birleşik Boru Fabrikaları San. ve Tic. A. Ş.** Ata Mh. Sanayi Cd. No: 54/68 16601 Gemlik/Bursa

Contact
Ahu OLGUN
aolgun@borusan.com

The first industrial enterprise of one of Türkiye's foremost business conglomerates, the Borusan Group, Borusan Pipe, marked its 65th anniversary in 2023. Since its founding on the first day, Borusan Pipe has continued investing in solutions that create value for its partners with a global vision.

Today, Borusan Pipe continues its global business with more than 2,800 employees and offers more than 4,000 product varieties. Its eleven facilities across three continents and high sales volume have placed it on the map as a leading manufacturer in the steel pipe industry in Europe and the world.

Borusan Pipe brings its experience, expertise, and passion worldwide with state-of-the-art pipes addressing all areas ranging from automotive to construction and energy to machinery production. The company continued its investments with a global perspective following market dynamics. It made its first overseas investment in 2001 when it bought the facility in Vobarno and founded Borusan Vobarno Tubi S.p.A. The company then established Borusan Pipe US Inc. in 2014 to manage its Houston Baytown factory investment in the United States. Borusan Pipe US Inc. achieved success soon thanks to its advanced technology and innovative products. It won the "Best Pipe Manufacturer" award given by one of the most prestigious publications in the United States, the American Metal Market, in 2016, 2017, and 2020. In 2023, within the scope of its strategy to become a local player in global markets, Borusan Pipe acquired Berg Pipe, which produces at the highest quality and largest capacity in the USA

Having entered Türkiye's pioneering overseas investors with these breakthroughs, Borusan Pipe seeks investment opportunities in different countries and aims to boost Türkiye's competitiveness.

In addition to its contributions to our country with its exports to various countries in America, Europe, Africa, and Asia, it is also a driving force for the Turkish economy with the development assurance it gives for the coming years.

Having been ranked among Türkiye's top 100 industrial enterprises for 50 years, Borusan Pipe goes beyond merely manufacturing pipes with its thousands of products, reliable service, quality, and the trails it has blazed in Türkiye and the world and builds Türkiye's future. It delivers a sustainable society with management policies, a developed country, and a secure future with large-scale investments.









- S Flagship of Borusan Group with more than 60 years of pipe manufacturing experience
- Workforce of 2,800 people
- 20 years of Contract Management competency
- Mas its own port (Borusan Port) adjacent to the mill, which brings operational flexibility in terms of logistics inbound and outbound
- Sole 24.5 m single seam API/ISO/EN large diameter line pipe producer in Europe

#### **Corporate Structure**

BMB Holding A. Ş. owns 73,48% shares of Borusan Pipe and the remainder 26,52% is publicly traded. Borusan Pipe is the first industrial organization the Borusan Group, one of Türkiye's foremost business conglomerates.







## PRODUCT INFORMATION

#### **Product Name**


## ERW Hot Formed Varnished Pipes

#### **OCTG - Tubing**

#### **Production Standards & Material**

#### **Qualities**

- API 5CT certified for threaded and coupled tubing (According to API 5B)
- Full ERW grade range: H40, J55/K55
- · Proprietary as rolled 80, 90 grade available



#### **Tests & Certificates**

- API 5CT, API 5L
- Visual and dimensional inspection
- · Mechanical Tests: Tensile, Flattening, Expanding
- · Steady scarfing with 100% weldline ultrasonic testing
- Hydrotesting in place of 100%
- Consistent wall thickness with oversize drift options available
- Reduced tolerances through statistical process control
- Uniform concentricity, roundness, straightness and cylindricity
- · Fully normalized weld zones
- NDT Standards: U/S (ASTM E 213 Level 3)
- Suitable for directional drilling and multiple fracturing operations
- Accredited lab tests and third party inpections available (full body and weld line UT, EMI, SEA)

#### **Finishing Operations**

- Plain end square cut or high quality API 5B certified threading and coupling
- Premium and semi-premium threads available
- · High quality threaded compound, couplings and protectors
- Torque controlled coupling application
- External corrosion prevention with durable and environmentally safe coating

#### **ERW Line Pipes**

#### **Tests & Inspections**

- · Visual and Dimensional Inspection
- Mechanical Tests: Tensile, Flattening, Expanding, Bending Weld Ductility, Fracture Toughness, PP, PE
   Testing
- Metallographic Examination Purity Analysis
- Chemical Analysis
- Hydrostatic Test
- Non Destructive Inspection: Eddy Current, Ultrasonic Test (Weld Check) Ultrasonic (full body, optional)
- Mill Test Certificates Acc. to EN 10204 2.1; 2.2; 3.1; 3.2
- NDT Standards UT (EN ISO 10893-11 Level U2), ET (EN ISO 10893-2 Level E2), API, EN ISO 3183, CSA Z.245.1

#### **Coating Types & Standards**

· Mill protective coating (black varnish) on outside surface

#### **Finishing Operations**

- · Plain end-square cut
- Bevelled
- Zaplok™
- · Threaded and coupled

#### **Threading**

OD: 60,3 - 73,0 - 88,9

#### **Heat Treatment**

114.3 mm≤OD≤323.9 mm

#### **ERW Water Pipes**

#### **Production Standards & Material Qualities**

- · Production Norms
- EN 10224, EN 10255, ISO 65, ASTM A 53, ASTM A 795, ASTM A 589
- Production Standard For Threading and Coupling (1/2"-6")
   ISO 7/1, ANSI B.1.20.1, EN 10255
- Grooving (3/4"-12") according to Victaulic Standard.
- · Medium Series Pipes can be used up to 25 bar operating pressure for water.
- Material Qualities

DIN 17100 St 37-2, St 44, St 52, DIN 17100 Superseeded by DIN EN 10250-1, EN 10025 S195, S235, S275, S355, ASTM Gr A, Gr B

#### **Tests & Certificates**

- Visual and Dimensional Inspection
- Leak tightness testing: Hydrostatic Test, Eddy Current Test
- Destructive Tests: Flattening, Bending

- Mechanical Tests
- Chemical Analysis
- Metallographic Examination
- Others as required by the standards
- Ultrasonic weld seam test if applicable for gas pipes
- Mill Test Certificates
  - Issued upon request according to EN 10204 2.1; 2.2; 3.1; 3.2
- NDT Standards:
  - ET (EN ISO 10893-2), ET (ASTM E309)

#### **Finishing Operations**

- Plain end (square cut or bevelled)
- Threaded and coupled (Max OD: 168.3 mm)
- Grooved

#### **Sizes**

OCTG - Tubing	ERW Line Pipes	ERW Water Pipes
Outside Diameter	Outside Diameter	Outside Diameter
20mm - 88.9mm	20mm - 88.9mm	20mm - 88.9mm
Wall Thickness	Wall Thickness	Wall Thickness
1.9mm - 10mm	1.9mm - 10mm	1.9mm - 10mm
<b>Length</b> 3.00m - 12.8m	<b>Length</b> 3.00m - 12.8m	<b>Length</b> 3.00m - 12.8m

#### **Technical Specifications**

Production Standards	Steel Grades
OCTG - Tubing	
API 5CT	J55, J55N, N80Q, L80, P110, FBNAU
ERW Line Pipes	
API 5L (PSL 1, PSL 2)	Up to X70
CSA Z 245.1	Up to Gr 359
EN ISO 3183	Up to L485 M, ME
SI 530	Grade B
ERW Water Pipes	
TS EN 10255+A1	S195T
TS EN 10217-1	P195 TR1-TR2, P235 TR1-TR2, P265 TR1-TR2
ASTM A53, ASTM A795	GrA, GrB

#### **LCA Information**

#### **Declared unit**

1 tonne (1000kg) of fabricated steel product manufactured in Gemlik facility (TR).

#### Reference service life

Not applicable

#### Time representatives

The production data in this LCA study represents the period of 1st January 2021 and 30th September 2021.

#### Database(s) and LCA software used

Simpro v9.2 and Ecoinvent v3.7.1

#### **Description of system boundaries**

Cradle to gate (A1-3) with options, modules C1-C4, module D.

#### Data quality and data collection

According to EN 15804:2012+A2:2019 specific data was used for module A3 (Processes the manufacturer has influence over) and was gathered from Borusan Gemlik plant. Specific data includes actual product weights, amounts of raw materials used, product content, energy consumption, transport figures, water consumption and amounts of wastes. For A1 and A2 modules, according to EN 15804:2012+A2:2019, generic data was applied and was obtained from Ecoinvent v3.7.1

#### Allocation

Mass allocation has been applied for preconsumer recycled materials according to EN 15804:2012+A2:2019.

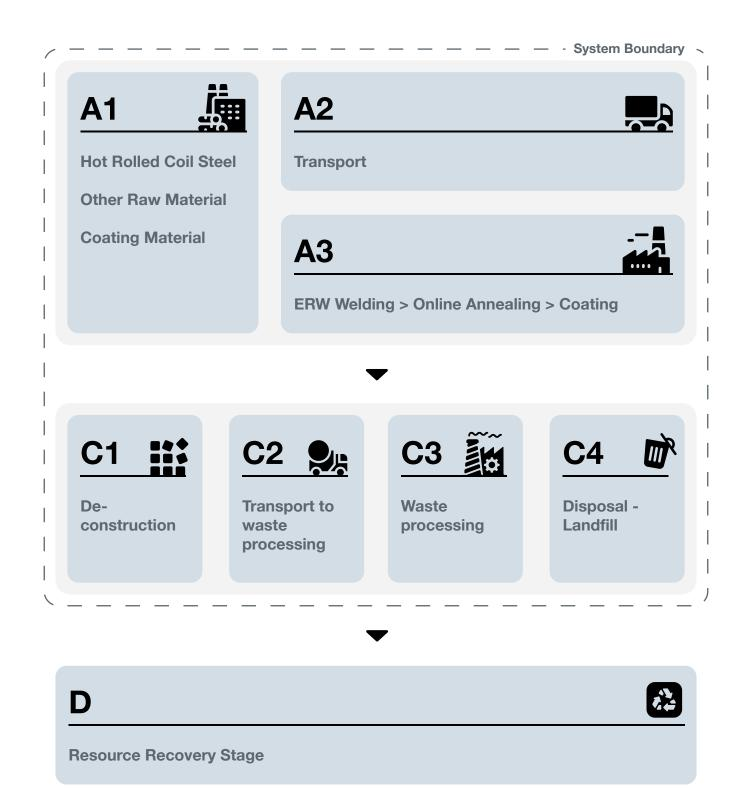
#### **Cut-off rules**

Life Cycle Inventory data for a minimum of 99% of total inflows to the three life cycle stages have been included and a cut-off rule of 1% regarding energy, mass and environmental relevance was applied. Impacts caused by treatment operations have been calculated lower than 1% environmental relevance.

#### Modules declared, geographical scope, share of specific data (in GWP-GHG indicator) and data variation

	Pr	oduct Sta	ge	Constr Proces			Use Stage				End of Life Stage				Resource Recovery Stage		
X Declared ND Not Declared	Raw Material Supply	Transport	Manufacturing	Transport from the gate to the site	Assembly	Use	Maintanence	Repair	Replacement	Refurbisment	Operational Energy Use	Operational Water Use	De-construction	Transport	Disposal	Waste Processing	Reuse - Recovery - Recycling Potential
Modules	A1	A2	АЗ	A4	A5	B1	B2	ВЗ	B4	B5	В6	В7	C1	C2	СЗ	C4	D
Modules Declared	×	х	х	ND	ND	ND	ND	ND	ND	ND	ND	ND	х	x	х	х	х
Geography	GLO	GLO	TR	-	-	_	-	_	-	-	-	_	GLO	GLO	GLO	GLO	GLO
Specific data used		>99.5%		-	-	_	_	_	_	_	_	_	_	_	-	_	-
Variation- products	N	lot Releva	nt	_	-	_	_	_	_	_	_	_	_	_	_	_	_
Variation-sites	N	lot Releva	nt														_

#### **System Diagram**



#### **Description of Raw Materials**

#### A1 - Raw Materials Supply

This stage takes into account raw material extraction, processing and energy used in the production process.

#### **A2 - Transport to the Manufacturer**

This stages include transportation of the raw materials from supplier to factory gate. Transportation types are considered as seaway, road, etc.

#### A3 - Manufacturing

This stage includes energy and water consumption during the manufacturing process. Additionally, packaging materials are covered by this stage. Followed production processes are as;

- Tape slitting section
- Welding
- Coating

#### C1 - De-construction

The dismantling of steel pipe has a very low impact considering the impact throughout the life of the installation. It is assumed that, in C1 module, same electricity and diesel is consumed as during the construction installation of steel pipe.

#### **C2 - Transport to Waste Processing**

An average distance of 100km has been assumed for the transport to recycling facility. Transport is calculated on the basis of a scenario with the parameters described in the table below.

Param	eters C	2 M	lodu	ıle
-------	---------	-----	------	-----

Transport by road\* Lorry >32 metric ton

Distance (km) 100

Database Ecoinvent v3.7.1

#### C3 - Waste Processing for Reuse, Recovery and/or Recycling

The material and energy expenses required for Module C3 are negligible. It is assumed that there is no sorting or processing required for steel pipes.

#### C4 - Final Disposal

100% of used product after the lifetime will be collected and recycled into the manufacturing system. It is assumed that 5% of the product is lost during deconstruction and 95% is reached to recycling system.

#### D - Reuse, Recovery or Recycling Potential

Scrap inputs to the production stage are substracted from scrap to be recycled at end of life in order to obtain the net scrap output from the product system. This remaining net scrap is then delivered to recycling process. Module D reports the environmental aspects of recycled scrap generated at the end of life minus that used at the production stage.

#### Information on Which Life Cycle Stages Are Not Considered

This EPD only covers the Cradle to Gate A1-3, C1-4 and D stages because other stages are very dependent on particular scenarios and are better developed for specific building or construction works.

#### **Content Declaration**

Content declaration of 1000kg of ERW Steel Pipe									
Material	Share								
Steel Coil	99.0 - 99.9%								
Renewable Material	0%								
Biogenic Carbon	0%								
Coating Materials	0.1 - 1%								

<sup>\*</sup>The product does not content "Candidate List of Substances of Very High Concern (SVHC)" compounds.



<sup>\*</sup>Technology is euro 6


## ENVIRONMENTAL PERFORMANCE

#### **Potential Environmental Impact**

Mandatory Indicators According to EN 15804

	Results for 1000kg of ERW Steel Pipe												
Indicator	Unit	A1:A3	C1	C2	СЗ	C4	D						
GWP-fossil	kg CO2 eq	1261	1.28	8.67	0	0.262	-22.6						
GWP-biogenic	kg CO2 eq	14.2	0.031	0.019	0	8.13E-04	-0.325						
GWP-luluc	kg CO2 eq	2.32	1.65E-03	2.53E-03	0	7.12E-05	-0.044						
GWP-total	kg CO2 eq	1277	1.31	8.70	0	0.263	-23.0						
ODP	kg CFC 11eq	7.98E-05	7.22E-08	2.13E-06	0	1.08E-07	-1.22E-06						
АР	mol H+ eq	5.73	6.19E-03	0.027	0	2.48E-03	-0.166						
EP-Freshwater	kg PO43- eq	0.663	7.86E-04	3.03E-03	0	3.32E-04	-0.016						
EP- Aquatic Freshwater	kg P eq	0.081	9.32E-05	6.50E-05	0	2.76E-06	-1.42E-03						
EP-Marine	kg N eq	1.11	1.28E-03	6.11E-03	0	8.60E-04	-0.033						
EP-Terrestrial	kg N eq	12.3	0.012	0.068	0	9.47E-03	-0.376						
РОСР	kg NMVOC eq	5.17	4.50E-03	0.027	0	2.75E-03	-0.124						
ADP-minerals & metals*	kg Sb eq	4.50E-03	9.24E-06	2.12E-05	0	5.87E-07	-1.04E-04						
ADP-fossil*	MJ	17332	18.9	141	0	7.35	-312						
WDP	m3	619	0.995	0.466	0	0.330	-5.41						

GWP-fossil = Global Warming Potential fossil fuels; GWP-biogenic = Global Warming Potential biogenic; GWP-luluc = Global Warming Potential land use and land use change; ODP = Depletion potential of the stratospheric ozone layer; AP = Acidification potential, Accumulated Exceedance; EP-freshwater = Eutrophication potential, fraction of nutrients reaching freshwater end compartment; EP-marine = Eutrophication potential, fraction of nutrients reaching marine end compartment; EP-terrestrial = Eutrophication potential, Accumulated Exceedance; POCP = Formation potential of tropospheric ozone; ADP-minerals&metals = Abiotic depletion potential for non-fossil resources; ADP-fossil = Abiotic depletion for fossil resources potential; WDP = Water (user) deprivation potential, deprivation-weighted water consumption



#### **Potential Environmental Impact**

Additional Mandatory and Voluntary Indicators

	Results for 1000kg of ERW Steel Pipe													
Indicator	Unit	A1:A3	C1	C2	СЗ	C4	D							
GWP-GHG <sup>1</sup>	kg CO2 eq	1221	1.23	8.59	0	0.258	-21.8							
Results for 1000kg of ERW Steel Pipe														
РМ	[disease inc]	9.70E-05	3.89E-07	7.57E-07	0	4.84E-08	-1.32E-05							
IRP	[kBq U235 eq]	63.3	0.110	0.620	0	0.030	-1.54							
ET-freshwater	[CTUe]	23441	30.8	108	0	4.62	-805							
HT-cancer	[CTUh]	2.15E-05	3.57E-08	3.31E-09	0	1.38E-10	-1.27E-06							
HT-non-cancer	[CTUh]	3.14E-04	3.17E-08	1.12E-07	0	2.88E-09	-3.19E-07							
SQP	[pt]	4658	4.80	162	0	15.4	-123							

GWP-GHG = Global Warming Potential total excl. biogenic carbon following IPCC AR5 methodology; IRP = Ionizing radiation, human health; ET-freshwater = Eco-toxicity (freshwater); HT-cancer = Human toxicity, cancer effects; HT-non-cancer = Human toxicity, non-cancer effects; SQP = Potential soil quality index (SQP)

1 The indicator includes all greenhouse gases included in GWP-total but excludes biogenic carbon dioxide uptake and emissions and biogenic carbon stored in the product. This indicator is thus equal to the GWP indicator originally defined in EN 15804:2012+A1:2013.

<sup>\*</sup> Disclaimer: The results of this environmental impact indicator shall be used with care as the uncertainties of these results are high or as there is limited experience with the indicator.

#### **Use of Resources**

	Results for 1000kg of ERW Steel Pipe													
Indicator	Unit	A1:A3	C1	C2	C3	C4	D							
PERE	kg CO2 eq	1591	2.22	1.72	0	0.059	-60.3							
PERM	kg CO2 eq	0	0	0	0	0	0							
PERT	kg CO2 eq	1591	2.22	1.72	0	0.059	-60.3							
PENRE	kg CO2 eq	18463	20.0	150	0	7.81	-330							
PENRM	kg CFC 11eq	0	0	0	0	0	0							
PENRT	mol H+ eq	18463	20.0	150	0	7.81	-330							
SM	kg N eq	1047	0	0	0	0	0							
RSF	kg N eq	0	0	0	0	0	0							
NRSF	kg NMVOC eq	0	0	0	0	0	0							
FW	kg Sb eq	105	0.170	0.129	0	0.012	-1.50							

PERE = Use of renewable primary energy excluding renewable primary energy resources used as raw materials;

PERM = Use of renewable primary energy resources used as raw materials;

PERT = Total use of renewable primary energy resources;

PENRE = Use of non-renewable primary energy excluding non-renewable primary energy resources used as raw materials;

PENRM = Use of non-renewable primary energy resources used as raw materials;

PENRT = Total use of non-renewable primary energy resources;

NRSF = Use of renewable secondary fuels;

NRSF = Use of non-renewable secondary fuels;


PERT = Total use of non-renewable secondary fuels;

NRSF = Use of non-renewable secondary fuels;



Differences versus Previous Versions

This EPD has been revised to reflect the organizational name change, the renewed company logo and the updated official company website address.



#### **Waste Production**

Results for 1000kg of ERW Steel Pipe												
Indicator	Unit	A1:A3	C1	C2	СЗ	C4	D					
Hazardous waste disposed	kg	3.30E-03	0	0	0	0	0					
Non-hazardous waste disposed	kg	0.274	0	0	0	0	0					
Radioactive waste disposed	kg	0	0	0	0	0	0					

#### **Output Flows**

Results for 1000kg of ERW Steel Pipe												
Indicator	Unit	A1:A3	C1	C2	C3	C4	D					
Component for re-use	kg	0	0	0	0	0	0					
Materials for recycling	kg	72.4	0	0	0	950	0					
Materials for energy recycling	kg	7.06	0	0	0	0	0					
Exported energy, electricity	MJ	0	0	0	0	0	0					
Radioactive waste disposed	MJ	0	0	0	0	0	0					



### REFERENCES

#### ISO 14020:2000

Environmental labels and declarations -- General principles

#### ISO 14040:2006

Environmental management -- Life cycle assessment -- Principles and framework

#### ISO 14044:2006

Environmental management -- Life cycle assessment -- Requirements and guidelines

#### ISO 14025:2006

Environmental labels and declarations -- Type III environmental declarations -- Principles and procedures

#### EN 15804:2012+A2:2019

Sustainability of construction works - Environmental product declarations - Core rules for the product category of construction product

#### The International EPD® System

www.environdec.com

The International EPD® System The General Programme Instructions v3.01

The International EPD® System PCR 2029:14 Construction products v1.1 (EN 15804:A2)

#### Ecoinvent 3.7.1

www.ecoinvent.org

#### SimaPro LCA Software

www.simapro.com

#### **Borusan** Pipe

https://borusanboru.com/en

## CONTACT

#### Third party verfier

Sunil Kumar SimaPro partners for India & Sri Lanka +91-9911921666 SIPL Pvt Ltd www.sipl-sustainability.com

#### **Owner of Declaration**

Borusan Birleşik Boru Fabrikaları San. ve Tic. A. Ş. Ata Mh. Sanayi Cad. No: 54/68 16601 Gemlik/Bursa https://www.borusanboru.com

#### LCA Study & EDP Design Conducted By

Semtrio Sustainability Consulting BUDOTEK Teknopark, No 8/27 Umraniye/Istanbul Turkey www.semtrio.com







